

## SCICC

Rape and Sexual Abuse Specialist Service

SERICC DATA - 1<sup>ST</sup> APRIL 2020 TO 31<sup>ST</sup> MARCH 2021

PRESENTED BY REBEKAH BRANT



## BACK GROUND READING

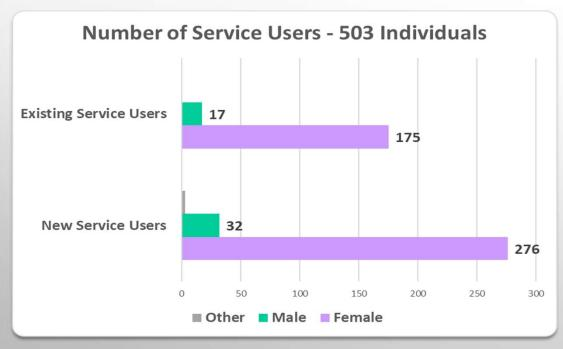
July 2021 - Government - <u>Tackling Violence Against Women & Girls Strategy</u>

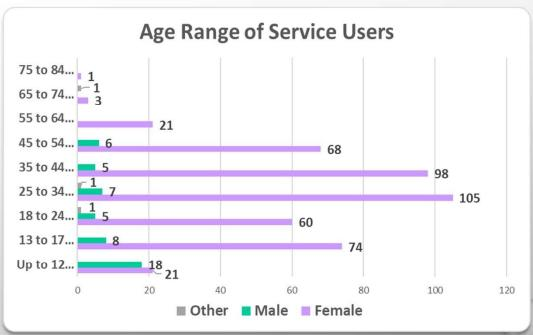
Office of National Statistics - <u>Women were more likely than men to experience rape or assault by penetration</u> (including attempts)

Definition of Rape: Section 1 - Sexual Offences Act 2003

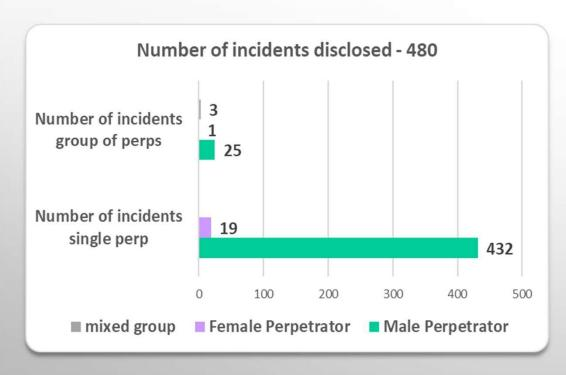
- (1) A person (A) commits an offence if
- (a) he intentionally penetrates the vagina, anus or mouth of another person (B) with his penis,
- (b) B does not consent to the penetration, and
- (c) A does not reasonably believe that B consents

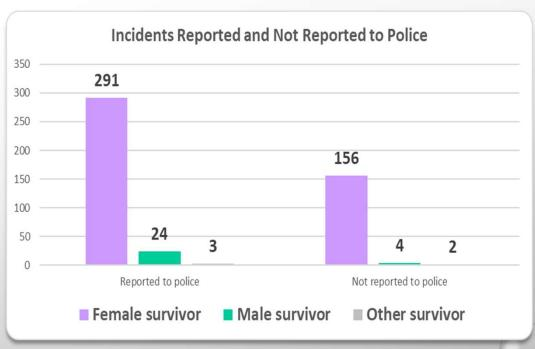
How many victims and survivors (and their families) in Thurrock reached out for specialist sexual violence and sexual abuse support services & how old were they?





How many incidents were disclosed & did survivors chose to report to police?





As a comparison for the same period reports to **Essex Police** were:

## **Athena Records**

Hour/Day	Mon	Tue	Wed	Thu	Fri	Sat	Sun	Total
00	0	1	4	1	0	1	2	9
01	1	0	1	0	7	0	0	9
02	0	1	1	2	0	1	0	5
03	0	0	0	0	1	2	0	3
04	0	0	1	0	0	0	0	1
05	1	0	1	4	1	0	1	8
06	0	0	0	1	1	0	0	2
07	0	1	1	0	0	0	0	2
08	2	0	4	1	1	0	1	9
09	4	3	5	2	2	0	0	16
10	3	2	5	4	3	3	2	22
11	2	9	6	3	3	1	0	24
12	5	3	3	4	3	5	7	30
13	1	5	0	6	5	5	3	25
14	5	10	6	5	11	2	1	40
15	7	4	10	6	1	2	5	35
16	6	3	3	5	6	3	3	<b>2</b> 9
17	1	6	4	11	1	4	0	27
18	3	5	1	8	7	1	3	28
19	2	0	2	2	1	2	2	11
20	3	2	3	6	6	0	3	23
21	2	2	1	4	6	1	1	17
22	1	3	3	1	0	3	6	17
23	1	1	1	2	1	1	2	9
Total	50	61	66	78	67	37	42	401

10 Top 10% 20 Top 11%-20%

